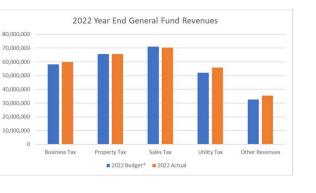


2022 General Fund Revenue

Revenue Source	Variance	Variance %
Property Tax	-\$0.03M	-0.04%
Sales Tax	-\$0.8M	-1.1%
Business Tax	+\$1.7M	2.9%
Utility Tax*	+\$3.7M	7.1%
Other Revenue**	+\$2.7M	8.4%
Total	+\$7.27M	2.5%

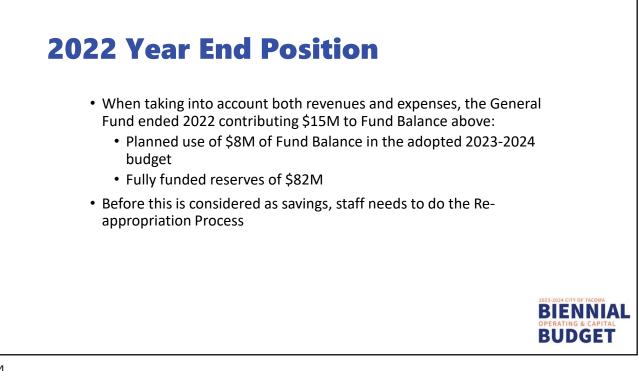


BIENNIAL OPERATING & CAPITAL BUDGET

*\$3.7M in Power Wholesaling Revenues – One-time

**\$1.8M in Other Revenues – One-Time transfer from closing a fund

3





Re-Appropriation Summary

General Fund – Net \$15.3 M

- \$9.5M In Delays and Obligations (3% of Expenses) – Project contributions for SR 167, Hilltop Link, Home in Tacoma Phase 2, Library Savings, and others
- \$5.3M Emergent Needs and Updates Police Retention Incentives, updated Board up costs, and extensions of key safety contracts
- \$0.5M in Corrections

Other Funds

- Capital Projects
 - Dome, Theaters, and Convention Center (\$5.5M)
 - Facilities Main Library Remodel (\$1.8M), Beacon Center (\$1.6M), and Municipal Building Exterior (\$2M)
- Fleet Delays \$2.9M
- Grants
 - ARPA (\$11.7M)
 - Heavy Rescue Vehicle (\$1.2M)
 - Transportation (\$14.4M)
 - Department of Commerce Grant (\$1M)
- Bond Proceeds Updated transfer of \$12M from Wastewater to Storm Water



American Rescue Plan Act Update 2021-2022

2021-2022 Financial Update

\$30.5M
\$18.71M
\$11.79M
\$340k

Staff recommends that in accordance with City Council's motion, the projected savings of \$340K from closed projects be allocated to shelter site extension, continuation, or emergent needs.

Project Updates Completed ARPA Projects

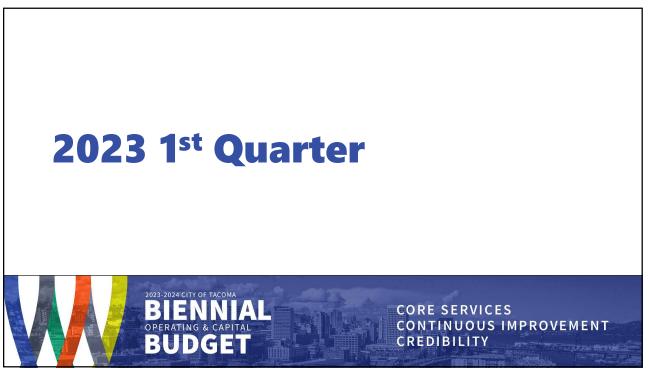
- Affordable Housing Utility Infrastructure
- After School Care (Beyond the Bell support)
- Enhanced Encampment Response
- Food Insecurity Funding
- Graffiti Removal

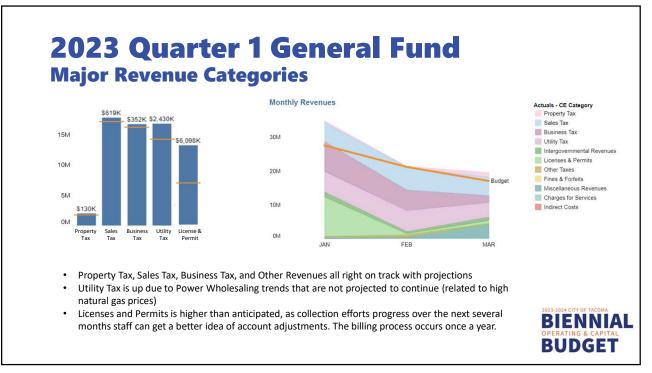
Continuing ARPA Projects

- Body and Dash Camera Expansion
- Participatory Budgeting
- THA Mixed Use Project Commercial Space
- Business District Security
- Center for Strong Families Capacity Building
- Emergency Sheltering

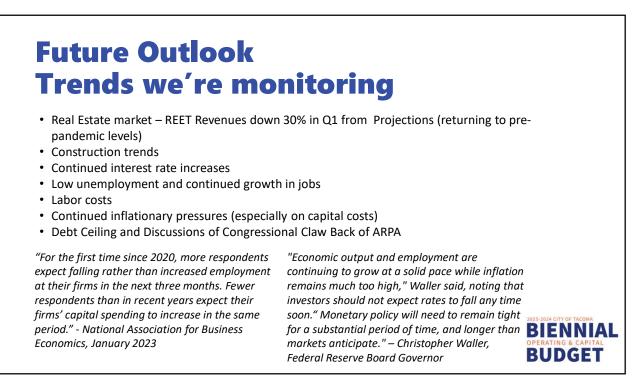


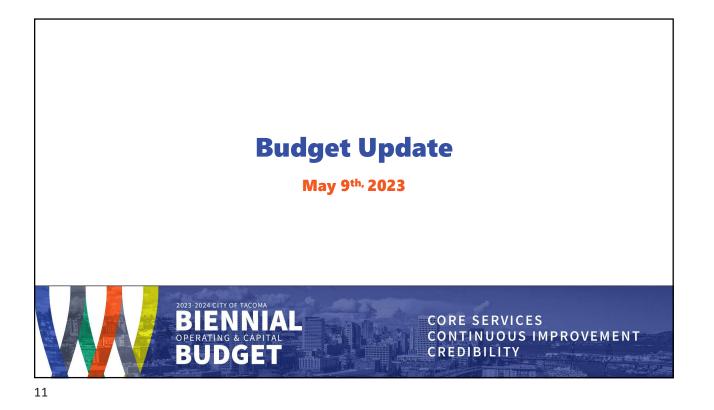
7











2017-2020	2021	2022	Quarter 1 2023
Range from	Actuals of	Budget: \$16.2 M	Budget: \$3.1 M
\$8.8 M to \$11.3M	\$17.6 M	Actuals \$14.9 M	Actuals: \$1.9 M
		Variance: -\$1.3 M	Variance: -\$1.2 N

